
# MS-704 Four-Channel Main Station

**Analog Partyline Solutions** 



## **Key Features**

- Supports up to 55 beltpacks or 10 speaker stations on four channels
- Separate short-circuit protection for each channel
- Dual-action electronic momentary/ latching Talk buttons
- Three interruptable IFB channels
- Call signal buttons for each channel
- Global Remote Mic Kill
- Announce output with relay
- Microphone limiting
- Volume controls for each channel
- Channel Linking
- Built-in speaker
- External switchable line termination on each channel
- Universal voltage power supply

Clear-Com Encore<sup>®</sup> is a 2-wire analog partyline system with intuitive plug-and-play design and superior "Clear-Com Sound" audio quality.

## Description

The MS-704 is a 2RU four-channel main station with programmable front panel buttons, individual channel short-circuit protection, individual channel volume control, and a regulated fail-safe power supply. The MS-704 supports up to 55 beltpacks or 10 speaker stations, or 12 headset stations.

## **Audio Sources and Monitoring**

The MS-704 accepts five separate program audio sources: four line-level balances inputs and one assignable line-level input. The assignable program input accepts a balanced signal and is designed for monitoring external audio. The four balanced program inputs can be used to create individual program feeds on the intercom channels. The MS-704 can monitor intercom activity on one or all four channels with individual volume level controls. Monitoring intercom activity is possible through a headset or the internal loudspeaker.

#### **Talk Selection**

The MS-704 has mic pre-amps with limiters and speech-shaping circuits. An individual electronic momentary/latching Talk button is available for each channel. Illuminated dual-action Talk buttons light an LED dimly when latched: blue-color while in standby, ambercolor when latched. The latching feature can be disabled. The channels can be accessed separately or simultaneously without tying them together. A selector switch toggles between the headset or microphone. The Mic On button can also be controlled with a footswitch.

## **Announce Output**

For paging, the MS-704 provides a balanced, line-level output signal to a ¼-inch TRS connector on the rear panel. The front panel Announce button activates the output and the Announce relay. The relay circuit, on a separate ¼-inch TRS connector, is typically used to mute monitors.

## **Call Signaling**

The MS-704 has individual Call buttons with visual call signaling for each channel on the partyline. The visual signal will flash brightly if the remote station operator holds the Call button for more than 2 seconds. The call signaling feature can be programmed to the Talk buttons.



# MS-704 Four-Channel Main Station

**Analog Partyline Solutions** 

#### Remote Mic Kill (RMK)

The MS-704 has a global Remote Mic Kill button that will turn off the microphone talk circuits of all beltpacks on the system, eliminating extraneous noise from the open headset microphones.

## Program Input and Interrupt (IFB)

The MS-704 accepts a line-level external program input for monitoring in the headset and speaker, and/or mixing with intercom audio on up to three of the four channels. When Interrupt is selected, the program signal is interrupted when the Talk button is pressed.

## **Configuration Panel**

The MS-704 has a removable front panel for easy access to the station's configuration switches and trim pots. Clearly labeled and easy to adjust, these controls allow the MS-704 to be configured quickly. When configuration is complete, the front panel can be reattached so it shows only the needed controls.

#### Power

The MS-704 has a visual indication of power supply conditions. In the event of a short circuit or current overload on a channel, that channel will shut down while the other one continues to operate. As soon as the fault condition is removed, the auto-reset circuitry will restore power to that channel, even under full-load conditions.

# **Technical Specifications**

dBu is an absolute measurement. OdBu is referenced to 0.775 volts RMS

#### Panel Microphone Input

Input Type: Electret Input Impedance:  $>=2K\Omega$ 

Mic Limiter Threshold: 0dBu ±3dB
Mic Limiter Range: >= 20dB
Headset Microphone Input
Input Type: Dynamic
Input Impedance: >= 1K Ω
Mic Limiter Threshold: 0dBu ±3dB
Mic Limiter Range: >= 17dB

## **Program Line Input**

Maximum Level before Clipping: >= 20dBu

Input Impedance: >= 5KΩ

## **Headset Output**

Load Impedance: >= 8Ω Output

Impedance:  $<= 25\Omega$ 

Output Limiter Threshold: +5dBu ± 3dB Maximum Output Level before Distortion:

>= 17dBu

# Speaker Output

Load Impedance: >=  $4\Omega$ 

 $\label{eq:max_def} \mbox{Max Output Level before 1\% Distortion:}$ 

20dBu ± 2dBu

# Party Line Output

Output Noise: < -74dBu Output Impedance: > 10K $\Omega$ 

## **Partyline Input**

Crosstalk: < -60dB

Max level before Clipping: >= 12dBu Sidetone Null Capability: > 25dB

#### Stage Announce/Balanced Line Out

Type: Balanced

Output Impedance:  $\geq 200\Omega$  Load Impedance:  $\geq 600\Omega$ 

#### IFB/Hot Mic

Type: Unbalanced

Output Impedance:  $150\Omega$  Load

Impedance: >=  $600\Omega$ 

#### Frequency Response

Panel Mic - Partyline: 600 - 10kHz ± 3dB Headset Mic - Partyline: 200 - 12kHz ± 3dB Headset Mic - Line Out: 200 - 12kHz ± 3dB Program Input - Partyline: 100 - 17kHz ± 3dB

Program Input - Headset Out:

200 - 10kHz ± 3dB

Program Input - Speaker Out:

300 - 10kHz ± 3dB

Partyline - Headset Out: 200 - 10kHz ± 3dB Partyline - Speaker Out: 300 - 10kHz ± 3dB

## **Max Distortion**

Panel Mic - Partyline: <= 0.5% Headset Mic - Partyline: <= 0.5% Headset Mic - Line Out: <= 0.5% Program Input - Partyline: <= 0.2% Program Input - Headset Out: <= 0.2% Program Input - Speaker Out: <= 0.5% Partyline - Headset Out: <= 0.2% Partyline - Speaker Out: <= 0.5%

## Noise

Panel Mic - Partyline: < -65dBu
Headset Mic - Partyline: < -70dBu
Headset Mic - Line Out: < -55dBu
Program Input - Partyline: < -85dBu
Program Input - Headset Out: < -60dBu
Program Input - Speaker Out: < -60dBu
Partyline - Headset Out: < -50dBu
Partyline - Speaker Out: < -50dBu

## Max Gain

Panel Mic - Partyline: >= 37dB Headset Mic - Partyline: 41dB ± 2dB Headset Mic - Hot Mic Out: 55dB ± 3dB Headset Mic - Announce Out: 55dB ± 3dB Program Input - Partyline: >= -16dB Program Input - Headset Out: >= 18dB Program Input - Speaker Out: >= 24dB Partyline - Headset Out: >= 34dB Partyline - Speaker Out: >= 40dB

### Min Gain

Panel Mic - Partyline: <= 25dB

#### **Mains Power**

Input Voltage Range: 100 - 240V AC Input Frequency Range: 50 - 60Hz

Input Power: <= 60VA

VAC Output Voltage: 30V DC ± 0.5V

Output Current per Channel (Continuous): 1.2A Output Current per Channel (Peak): 2A (Do not exceed the 1.2A rating for more than 2 seconds

per 1 minute period)

Short Circuit Recovery Time (1st short): <=0.5

sec

Short Circuit Recovery Time >= 20 shorts in

**20sec):** <= 20 sec

## **Station Capacity**

Up to 55 RS-701 beltpacks or 10 speaker stations or 12 headset stations distributed over all channels

#### Environmental

32° - 122°F (0 - 50°C)

## **Dimensions**

19 x 3.5 x 10.5in (WxHxD) (483 x 88 x 267mm)

#### Weight

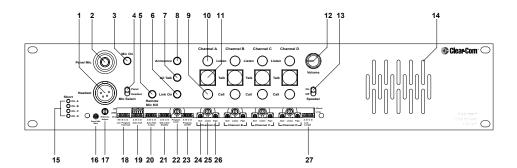
10.9lbs (4.9kg)



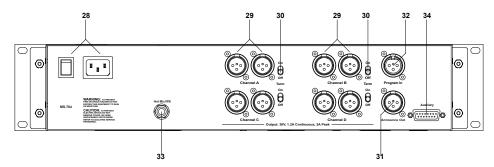
# MS-704 Four-Channel Main Station

**Analog Partyline Solutions** 

# MS-704 Front Panel



## MS-704 Back Panel



# Legend

## **Front Panel**

- 1. XLR-4M Headset connector
- 2. Mic connector
- 3. Mic On switch
- 4. Mic Select switch
- 5. Remote Mic Kill
- 6. Link button
- 7. All Talk button
- 8. Announce button
- 9. Call button
- 10. Listen button
- 11. Talk button
- 12. Main Volume control
- 13. Speaker On/Off switch
- 14. Loudspeaker
- 15. Short Indicator
- 16. Panel Mic Gain
- 17. Sidetone Adjust

## **Back Panel**

- 1. Power On/Off switch
- 2. Power connector
- 3. Hot Mic/IFB Output
- 4. Channel Intercom connectors
- 5. Channel Termination switches
- 6. Program Audio In
- 7. Announce Out
- 8. AUX connector

# **Order Code**

MS-704





